

Fitness Equipment Improvements, Hatherop Park: Summary report

This report was created on Tuesday 28 June 2016 at 10:00.

The consultation ran from 03/06/2016 to 27/06/2016.

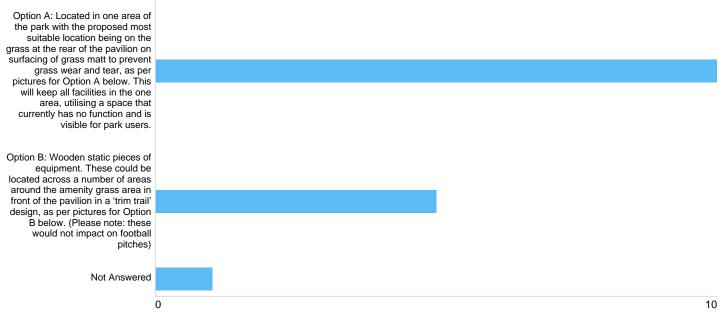
Contents

Question 1: Would you prefer for the equipment pieces to be:	2
location	2
Question 2: Please select FIVE pieces of equipment from the following list that you would most like to see in the park. (Please note	2
these are example images only)	
cross trainer	2
push hands	2
bicycle	3
Push up bars	3
stepper	3
Body twist	3
abs	3
parallel bars	4
balance beams	4
pull ups	4
ladder	4
log stack	4
Question 3: If you would be interested in becoming a member of the Friends of Hatherop Park, please provide your email address in	n5
the box below.	
Email	5
Question 4: Please provide any additional comments here:	5
comments	5
Question 5: In what capacity are you responding to this consultation?	5
capacity	5
other	5
Question 6: What is your postcode?	5
postcode	5
Question 7: Are you:	5
gender	5
Question 8: What was your age last birthday?	6
Age	6
Question 9: Do you consider yourself to have a disability?	6
disability	6
Question 10: How would you describe your ethnic group?	7
Ethnicity	7
other	7



Question 1: Would you prefer for the equipment pieces to be:

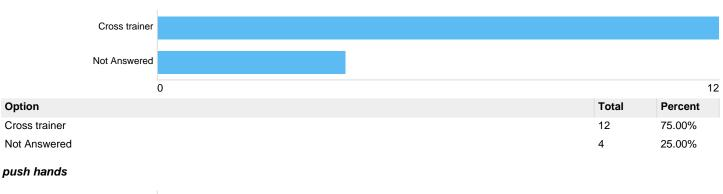
location



Option	Total	Percent
Option A: Located in one area of the park with the proposed most suitable location being on the grass at the rear of the pavilion on surfacing of grass matt to prevent grass wear and tear, as per pictures for Option A below. This will keep all facilities in the one area, utilising a space that currently has no function and is visible for park users.	10	62.50%
Option B: Wooden static pieces of equipment. These could be located across a number of areas around the amenity grass area in front of the pavilion in a 'trim trail' design, as per pictures for Option B below. (Please note: these would not impact on football pitches)	5	31.25%
Not Answered	1	6.25%

Question 2: Please select FIVE pieces of equipment from the following list that you would most like to see in the park. (Please note these are example images only)

cross trainer







0

Option			Total	Percent
Push hands			2	12.50%
Not Answered			14	87.50%
bicycle				
,				
	Bicycle			
	Not Answered			
		0		8
Option			Total	Percent
Bicycle			8	50.00%
Not Answered			8	50.00%
Push up bars				
	Push up bars			
	Not Answered			
		0		10
Option			Total	Percent
Push up bars			6	37.50%
Not Answered			10	62.50%
stepper				
	Stepper			
	Not Answered			
		0		11
Option			Total	Percent
Stepper			11	68.75%
Not Answered			5	31.25%
Body twist				
•				
	Body twist			
	Not Answered			
		0		11
Option			Total	Percent
Body twist			5	31.25%
Not Answered			11	68.75%
abs				
	Abs bench			
	Not Answered			

Option			Total	Percent	
Abs bench			7	43.75%	
Not Answered			9	56.25%	
Not Answered			9	30.2370	
parallel bars					
	Parallel bars				
	Not Assurant				
	Not Answered				
		0			10
Option			Total	Percent	
Parallel bars			6	37.50%	
Not Answered			10	62.50%	
balance beam	15				
bularioc beari					
	Balance beams				
	Not Answered				
		0			12
Option		U	Total	Percent	12
Balance beams			4	25.00%	
Not Answered	,		12	75.00%	
Not Answered			12	73.0070	
pull ups					
	Pull ups				
	Not Answered				
	Not Allswered				
		0			9
Option			Total	Percent	
Pull ups			7	43.75%	
Not Answered			9	56.25%	
ladder					
	Horizontal ladder				
	Not Answered				
		0			11
Option		·	Total	Percent	
Horizontal ladd	er		5	31.25%	
Not Answered			11	68.75%	
log stack					
	Log stack				
	Not Answered				
	NOT AUSWEIGO				
		0			9



Option	Total	Percent
Log stack	9	56.25%
Not Answered	7	43.75%

Question 3: If you would be interested in becoming a member of the Friends of Hatherop Park, please provide your email address in the box below.

Email

There were 7 responses to this part of the question.

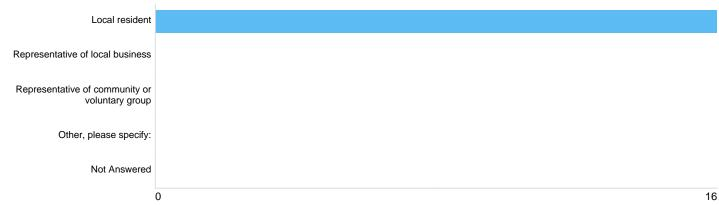
Question 4: Please provide any additional comments here:

comments

There were 5 responses to this part of the question.

Question 5: In what capacity are you responding to this consultation?

capacity



Option	Total	Percent
Local resident	16	100.00%
Representative of local business	0	0%
Representative of community or voluntary group	0	0%
Other, please specify:	0	0%
Not Answered	0	0%

other

There were **0** responses to this part of the question.

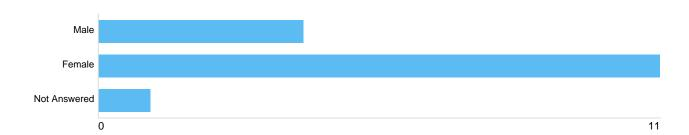
Question 6: What is your postcode?

postcode

There were 15 responses to this part of the question.

Question 7: Are you:

gender

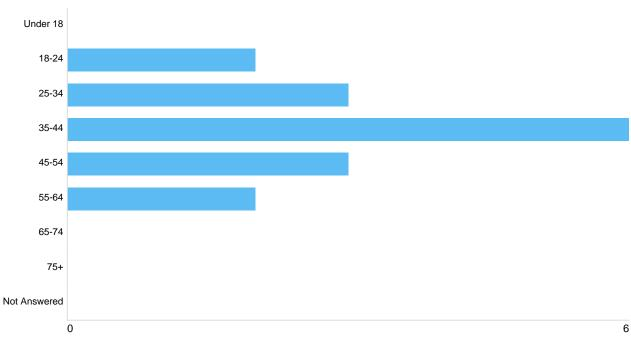




Option	Total	Percent
Male	4	25.00%
Female	11	68.75%
Not Answered	1	6.25%

Question 8: What was your age last birthday?

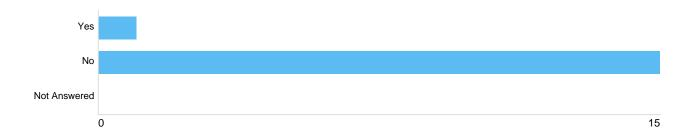
Age



Option	Total	Percent
Under 18	0	0%
18-24	2	12.50%
25-34	3	18.75%
35-44	6	37.50%
45-54	3	18.75%
55-64	2	12.50%
65-74	0	0%
75+	0	0%
Not Answered	0	0%

Question 9: Do you consider yourself to have a disability?

disability

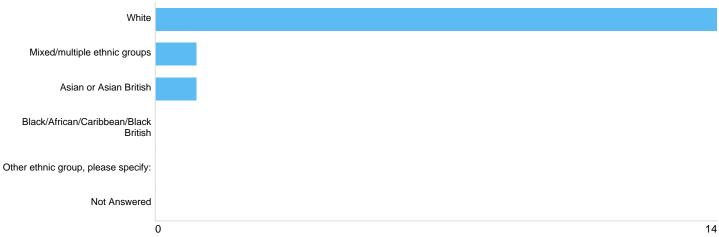




Option	Total	Percent
Yes	1	6.25%
No	15	93.75%
Not Answered	0	0%

Question 10: How would you describe your ethnic group?

Ethnicity



Option	Total	Percent
White	14	87.50%
Mixed/multiple ethnic groups	1	6.25%
Asian or Asian British	1	6.25%
Black/African/Caribbean/Black British	0	0%
Other ethnic group, please specify:	0	0%
Not Answered	0	0%

other

There were **0** responses to this part of the question.